

ActivityInfo Roadmap - Preview upcoming features

Starting shortly, please wait!

How do we plan our roadmap?

- Our mission
- Customer feedback
- Customer-funded engineers



Our mission

FOR WHOM?

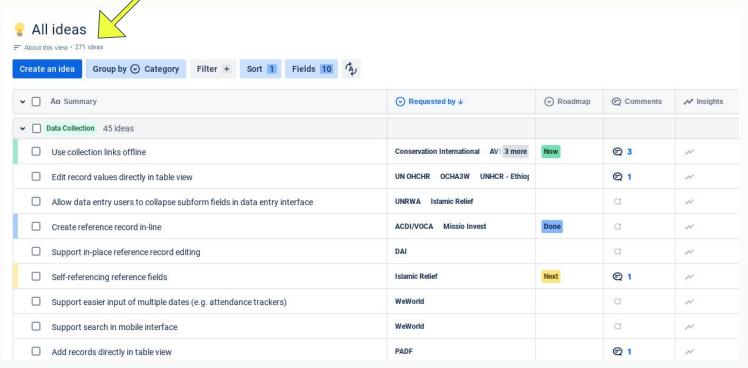
WHAT?

WHY?

- To provide the social sector with
- a standard, easy-to-use and comprehensive data management platform
- so that as many organizations as possible can become data-driven
- to achieve better outcomes for people worldwide.

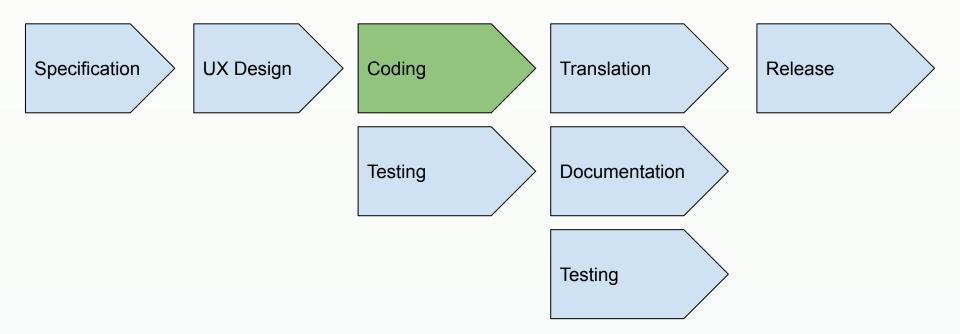


Listening to users





Our development process

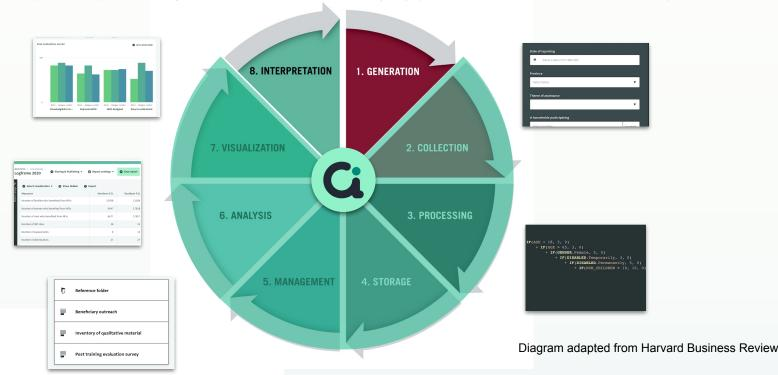




Strengthening the data lifecycle

The data lifecycle

ActivityInfo is your **integrated** solution for managing your data across the data lifecycle.



Collection

- Multiple select reference
- Matrix data entry
- Geographic area & lines

- Drafts & conflict resolution
- Offline collection links

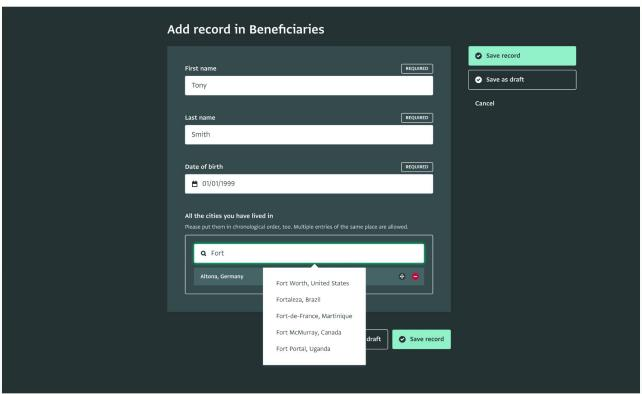


Multiple-select reference



DATABASES > CMHP — PSY... > FOLDER N... > ADD RECORD IN BENEFICIARIES

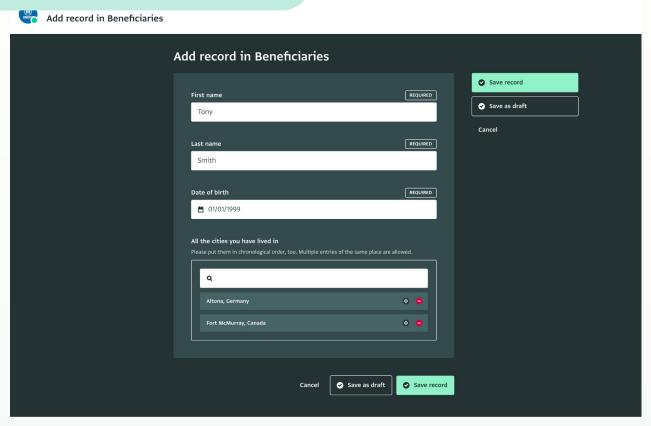
Add record in Beneficiaries





Multiple-select reference



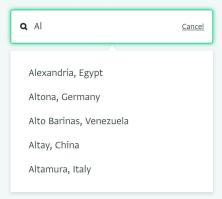




Multiple-select reference

All the cities you have lived in

Please put them in chronological order, too. Multiple entries of the same place are allowed.



All the cities you have lived in

Please put them in chronological order, too. Multiple entries of the same place are allowed.



BENEFICIARIES CLOSE

FIELD 4 OF 4

All the cities you have lived in

Please put them in chronological order, too. Multiple entries of the same place are allowed.



FIELD 4 OF 4

Q

Altona, Germany

Fort McMurray, Canada

BENEFICIARIES

All the cities you have lived in

Please put them in chronological order, too. Multiple entries of the same place are allowed.

CLOSE

Cancel



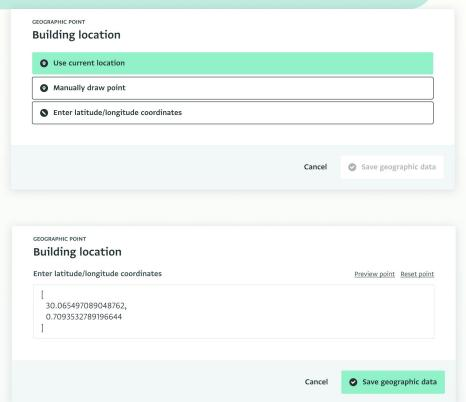
Next

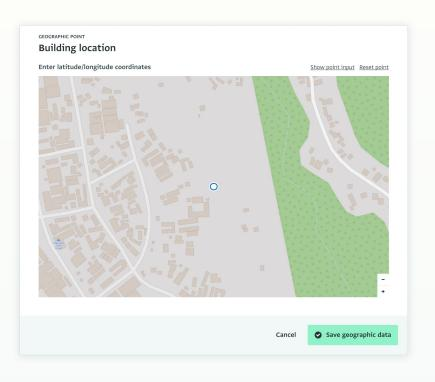
Previous Next Previous Next Previous

Previous

Next

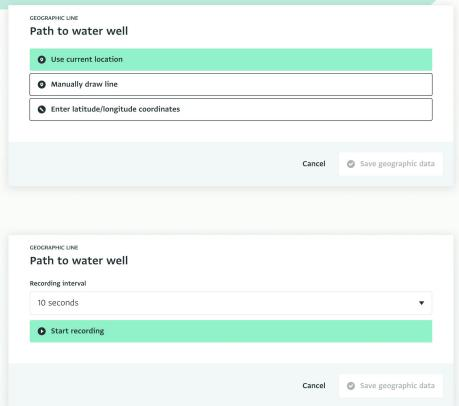
Geographic points

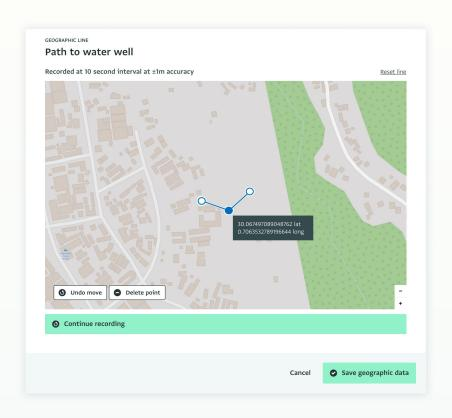






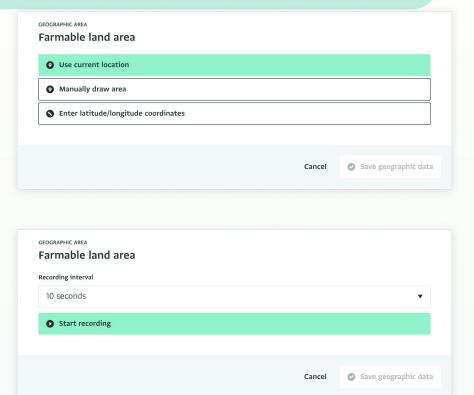
Geographic lines

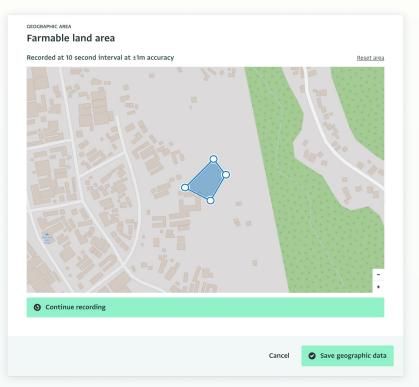






Geographic areas







Storage & Processing

Ad hoc optimizations on-going

Query5 Engine 2022-2023

Calculated Measures 2023

Server Re-architecture 2023 Q4

Next-gen offline 2025?

1 million records!



Management

- Duplicate scanner
- Inline editing
- Spreadsheet mode

Views

- Saved & Shared views
- Reader view
- O Photo view

More views?

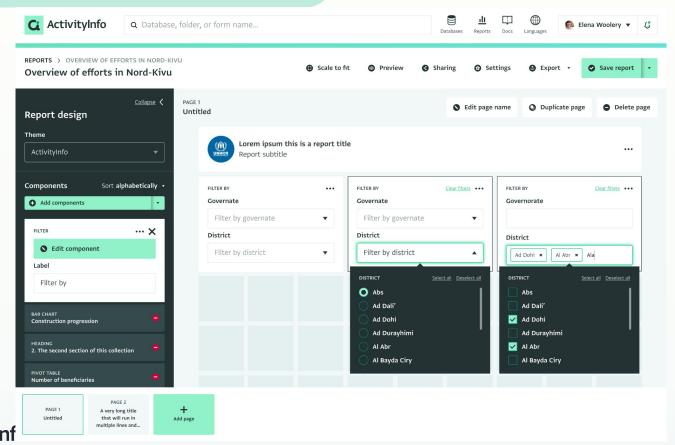


Analysis

- Dynamic filters on dashboards
- Tagging & data classification
- Formula functions
- Qualitative Analysis



Dynamic dashboard filters





Visualization

- Colors, styles, and branding
- More chart and formatting options
- Thematic map templates



Language

- Translating records
- Auto-translate qualitative data
- More languages, long tail of languages



Al Hype Opportunities

- Spreadsheet to database converter
- Auto-summarize
- Coding qualitative data
- Cleaning data using LLMs



Webinar Series

The series title

JUL 10

Fundamentals of data modelling in humanitarian and development contexts

JUL 11

From challenges to solutions with UNICEF Romania - a tech-based journey with and for people

JUL 24

Data modelling in practice



Questions?

Follow us:

LinkedIn page: https://www.linkedin.com/showcase/activityinfo/

LinkedIn group: https://www.linkedin.com/groups/5098257/

Twitter: https://twitter.com/activityinfo

